

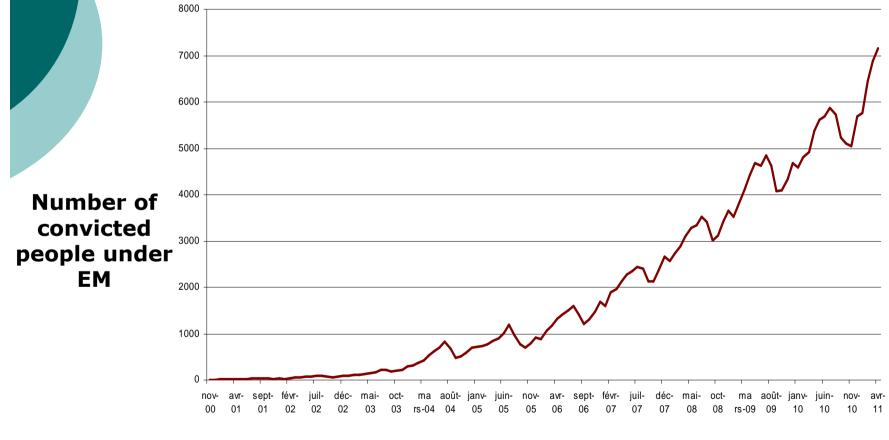
Reoffending after an EM measure La récidive des placés sous surveillance électronique

#### CEP Evora

Annie Kensey, demographer, DAP, CNRS, CESDIP René Lévy, CNRS, CESDIP A. Benaouda, DAP

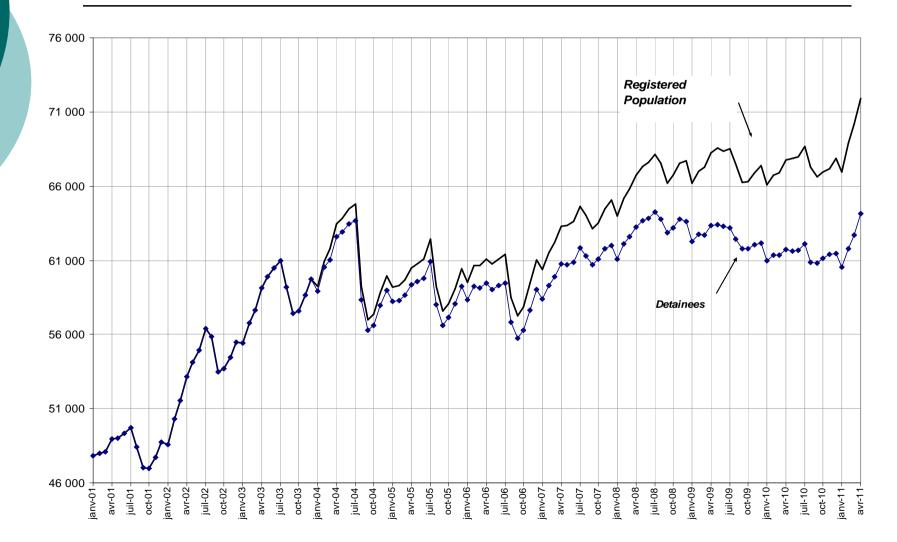
6 mai 2011

### **Increase in the number of EM sentences over the past 10 years in France**



(Measured at the 1st of each month)

### French Prison Population 2001-2011



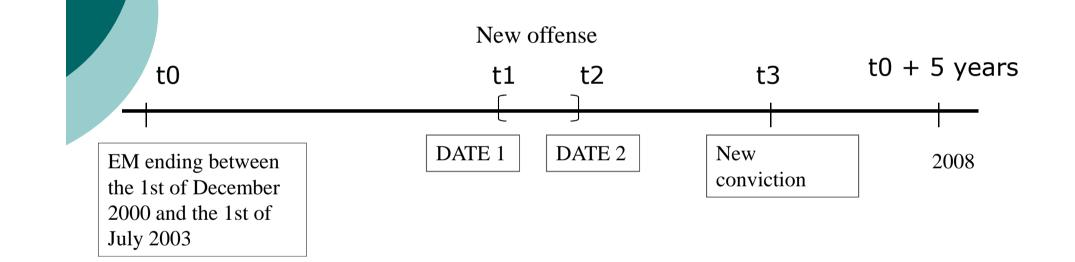
### **Recidivism : lack of evaluations**

- o 3 études retenues par Mayo/Renzema
  - Finn and al. (2002)
  - Bonta and al. (2000)
  - Sugg and al. (2001)
- Marklund and al. (2009)
- o Kensey, Lévy, Benaouda (2010)

### **3 parameters to measure recidivism**

- Which population are we looking at (prisoners; convicted to a community service order; random; exhaustive population)?
- What are we measuring (rearrest; Reincarceration)?
- Length of the follow up period to evaluate the rate of recidivism (1 year?, 5 years?, 20 years ?...)

### Longitudinal study





### Global Recidivism rates 5 years after Electronic Monitoring

• Reconviction rate

42 %

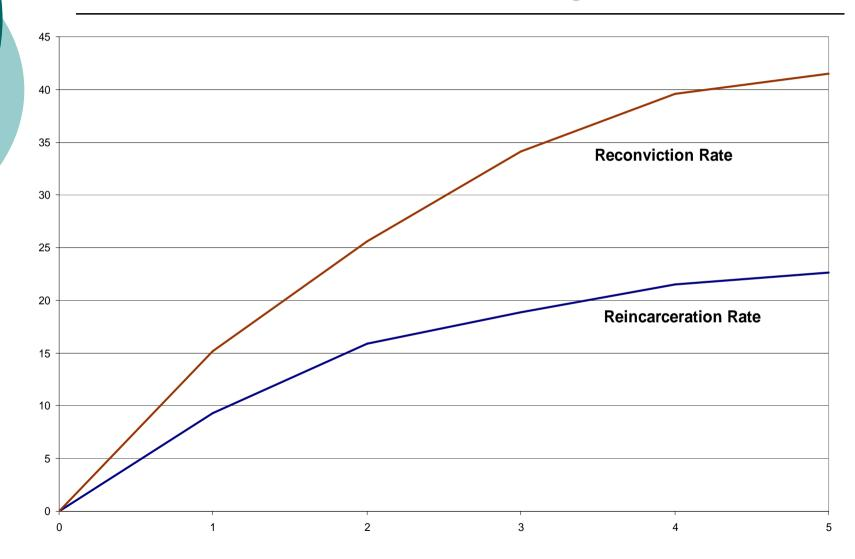
Reincarceration rate

#### 23 %

Reincarceration rate for a very serious offence

#### 0.2 %

### **Cumulated Reoffending rates**



## Recidivism rates according to the type of offence (5 years after EM)

offences	Reincarceration rate	Reconviction rate
Theft	31%	55%
Violence against the person	28%	50%
Drug trafficking and use of drugs	21%	44%
Drinking and driving	24%	38%
Fraud	11%	25%
Sexual assault	6%	12%
Global rates	23%	42%

# Recidivism rates according to previous convictions (5 years after EM)

Number of previous convictions	Reincarceration rate	Reconviction rate
1	12%	27%
2	15%	36%
3	25%	58%
4	43%	55%
5 and up	45%	60%
Global rates	23%	42%



## Recidivism rates according to EM duration (5 years after EM)

EM Duration	Prison ferme	Toutes peines
Less than 3 months	24	45
From 3 to less than 6 months	20	31
From 6 months to less than 1 year	15	44
All	23	42

# Recidivism rates according to the number of incidents (5 years after EM)

INCIDENTS	Prison ferme	Toutes peines
no incident	19	37
one and up incidents	29	49
Global rates	23	42

### Rates at the end of EM (5 years after)

	Reincarceration rate	Reconviction rate
End of EM	25	45
Conditionnal release	10	25
Global rates	23%	42%

## Recidivism rates according to age at the end of EM (5 years after EM)

Age at the end of EM	Reincarceration rate	<b>Reconviction rate</b>
Less than 30 years	32%	53%
30 - 49	16%	35%
50 years and up	5%	14%
Global rates	23%	42%

### Recidivism after an Alternative Sanctions (follow up period : 5 years)

Initial Sanction	Reincarceration rate	<b>Reconviction rate</b>
Prison sentence	61%	72%
Suspended sentence with community service	41%	59%
Community service	34%	58%
Conditional Suspended sentence	32%	52%
Electronic Monitoring	23%	42%
Full suspended sentence	19%	39%

Convicted in 1996, North department, EM 580 between 2000 and 2003

# Comparative Rates according to initial sentence and previous convictions

	Reincarceration rate		Reconviction rate	
	Observed	Comparative	Observed	Comparative
Initial Sanction	Rates	Rates	Rates	Rates
All	31%		49%	
Prison sentence	61%	61%	72%	72%
Suspended sentence with community service	41%	49%	59%	65%
Community service	34%	31%	58%	48%
Conditionnal suspended sentence	32%	53%	52%	68%
Electronic Monitoring	23%	35%	42%	54%
Full suspended sentence	19%	41%	39%	63%



i

### Thanks for your attention

Reoffending after an EM measure La récidive des placés sous surveillance électronique

Annie Kensey, demographer, DAP, CNRS, CESDIP René Lévy, CNRS, CESDIP A. Benaouda, DAP